# IPS-1042FX-24V Series



### ▶ Industrial 6-port unmanaged PoE Ethernet switch with 4x10/100Base-T(X) P.S.E. and 2x100Base-FX, 24VDC power input

#### **Features**

- IPS-1042FX-24V series provide 4x10/100Base-T(X) PoE (P.S.E.) and 2x100Base-FX single/multi-mode fiber ports
- Supports IEEE 802.3at compliant 30Watts PoE per port
- Support auto-negotiation and auto-MDI/MDI-X
- Support store and forward transmission
- Support flow control
- Support surge protection technology
- Warning system by relay output
- Slim type rigid IP-30 housing design
- DIN-Rail and wall mounting enabled











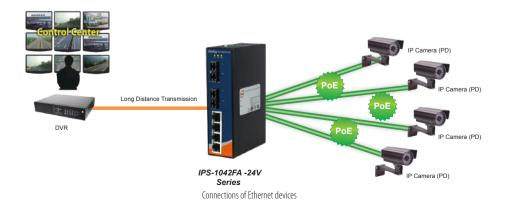


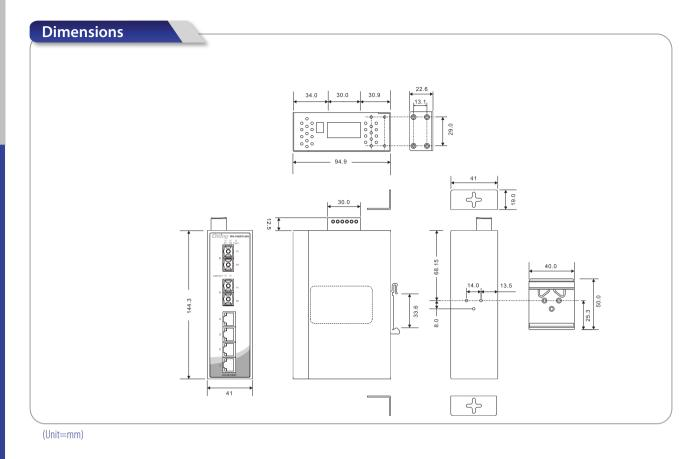


IPS-1042FX-24V series are unmanaged PoE Ethernet switches with 4 x 10/100Base-T(X) P.S.E. and 2x100Base-FX ports. IPS-1042FX-24V series supports Power over Ethernet, a system to transmit electrical power, along with data, to remote devices over standard twisted-pair cable in an Ethernet network. IPS-1042FX-24V series has 4X10/100Base-T(X) P.S.E. (Power Sourcing Equipment) ports. P.S.E. is a device (switch or hub for instance) that will provide power in a PoE setup. IPS-1042FX-24V series support redundant power inputs, configurable relay output alarm and rigid IP-30 housing. In addition, the wide operating temperature range from -40 to 70°C can satisfy most of operating environment.

#### **Practical Operation**

IPS-1042FX-24V series can be used in connecting several Ethernet devices like Ethernet I/O, IP-Camera or other Ethernet switches. In addition, there are two different power inputs at terminal block to avoid interruption caused by power down. When the primary DC power input fails, the backup power input will take over immediately to guarantee a non-stop operation.





## PoE Pin Assignment

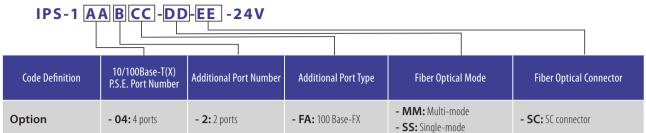
10/100Base-T(X) P.S.E. RJ-45 Port				
RJ-45 Pin Definition				
Pin No.	Description			
#1	TD+ with PoE Power input +			
#2	TD- with PoE Power input +			
#3	RD+ with PoE Power input -			
#6	RD- with PoE Power input -			

## Specifications

ORing Switch Model		IIPS-1042FX-MM-SC-24V	IPS-1042FX-SS-SC-24V
Physical Ports			
10/100 Base-T(X) Ports in RJ45 Auto MDI/MDIX with P.S.E.		4	4
Fiber Ports Specifications	Fiber Ports Number	2	2
	Fiber Ports standard	100Base-FX	100Base-FX
	Fiber Mode	Multi-mode	Single-mode
	Fiber Diameter (µm)	62.5/125 μm & 50/125 μm	9/125 μm
	Fiber Optical Connector	SC	SC
	Typical Distance (km)	2 km	30 km
	Wavelength (nm)	1310 nm	1310 nm

ORing Switch Model		IPS-1042FA-MM-SC	IPS-1042FA-SS-SC	
Fiber Ports Specifications	Max. Output Optical Power (dBm)	-14 dBm	-8 dBm	
	Min. Output Optical Power (dBm)	-23.5 dBm	-15 dBm	
	Max. Input Optical Power (Saturation)	0 dBm	0 dBm	
	Min. Input Optical Power(Sensitiv	-31 dBm	-34 dBm	
	Link Budget (dB)	7.5 dB	19 dB	
Technology				
Ethernet Standards		EEE 802.3 for 10Base-T EEE 802.3u for 100Base-T(X) and 100Base-FX EEE 802.3x for Flow control EEE 802.3at PoE specification		
MAC Table 20		2048 MAC addresses		
Processing		tore-and-Forward		
LED Indicators				
Power Indicator		reen : Power LED x 2		
Fault Indicator		mber : Indicate PWR1 or PWR2 failure		
		reen for port Link/Act. reen for PoE power injected.		
100Base-FX Fiber Port Indicator Gree		reen for port Link/Act.		
Fault contact				
Relay		elay output to carry capacity of 1A at 24VDC		
Power				
Redundant Input Power		ual DC inputs. 24~36VDC on 6-pin terminal block.		
Power Consumption (Typ.)		6.48 Watts (power consumption of P.S.E. is not included)	5.4 Watts (power consumption of P.S.E. is not included)	
Overload Current Protection		resent		
Reverse Polarity Pro	tection	IOT Present		
Physical Charact	eristics			
Enclosure	I	IP-30		
Dimensions (W x D x	x H)	41 (W) x 144.3 (H) x 94.9 (D) mm (1.61 x 5.68 x 3.74 inch)		
Weight (g)	53	0 g		
Environmental				
Storage Temperature		40 to 85°C (-40 to 185°F)		
Operating Temperature		40 to 70°C (-40 to 158°F)		
Operating Humidity	5	% to 95% Non-condensing		
Regulatory Appr	rovals			
EMI	F	CC Part 15, CISPR (EN55022) class A		
EMS	E	EN61000-4-2 (ESD), EN61000-4-3 (RS), EN61000-4-4 (EFT), EN61000-4-5 (Surge), EN61000-4-6 (CS), EN61000-4-8, EN61000-4-11		
Shock IEC6006		0068-2-27		
Free Fall IEC600		CC60068-2-32		
Vibration IEC60		CC60068-2-6		
Safety EN60		N60950-1		
Warranty 5 year		years		

### **Ordering Information**



Available Model	Model Name	Description	
	IPS-1042FX-MM-SC-24V	Industrial 6-port unmanaged PoE Ethernet switch with 4x10/100Base-T(X) P.S.E. and 2x100Base-FX, multi-mode, 2Km/1310nm, SC connector, 24VDC power input	
	IPS-1042FX-SS-SC-24V	Industrial 6-port unmanaged PoE Ethernet switch with 4x10/100Base-T(X) P.S.E. and 2x100Base-FX, single-mode, 30Km/1310nm, SC connector, 24VDC power input	
Packing List • IPS-1042FX-MM/SS-24V		Optional Accessories (Can be purchased separately)  • DR-45-24 : 45 Watts@24VDC DIN-Rail power supply	

- DIN-Rail Kit
- Wall-mount KitQuick Installation Guide

- DR-75-24: 75 Watts@24VDC DIN-Rail power supply
  DR-120-24: 120 Watts@24VDC DIN-Rail power supply